USTER® TESTER 6-C800

The quality testing system

Technical Data

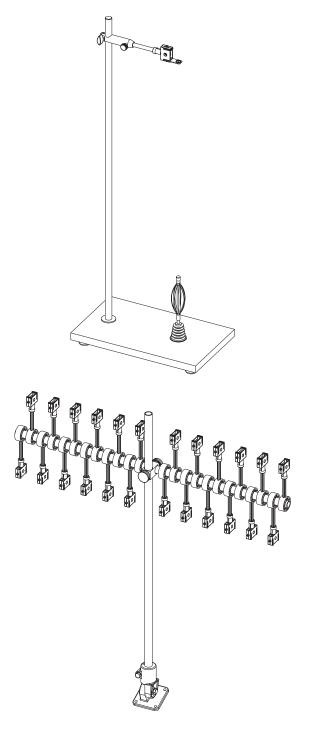
April 2022



Capacitive and optical sensor technology in the Uster Tester 6 set the new standard for filament yarn producers. Showing spinners the full picture, with all the options for assured quality and cost-effective production.

Elements

of the Uster Tester 6-C800 installation



Basic installation

- 1 Test Unit
 - Sensor CC, evenness unit
- Sensor Temperature and Humidity (integrated)

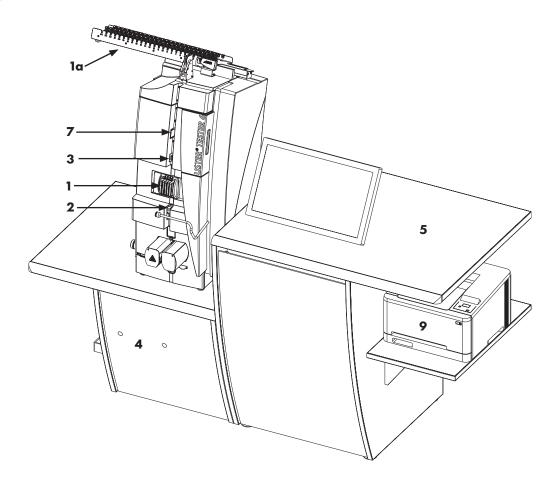
 1a Changer/Yarn feeder (only for Uster Tester 6-C800/A)
- Twister
- Tensioner
- Control unit
- Table set
- 6 Single package carrier (only for Uster Tester 6-C800/SA)7 KBS, Knowledge Based System (no illustration)

Options

- Additional measuring unit
 Sensor OM, intermingling measuring unit
- Printer provided by the customer

Special Accessories

10 Tensioner support (only for Uster Tester 6-C800/A)



Basic installation

| Overall Installation Functions | Capacitive measurement of | of mass variations in filament yarns |
|--------------------------------|---|--------------------------------------|
|--------------------------------|---|--------------------------------------|

- Automatic twist scan

- Analysis, evaluation and data storage of the measurement values

- Editor for customizing reports and settings of mill limits - Smart view focusing on exceptions and outliers

- Filter functions for quick data selection and preparing of long-term reports

- Knowledge based software for the support of finding the cause of the periodical faults in the spectrogram

Versions - Uster Tester 6-C800/A (automatic version)

Uster Tester 6-C800/SA (semi-automatic version)

Included in the delivery Test unit Control unit

Touchscreen

Application software

Table set

Tensioner support (automatic version)

Absorber for removal of tested yarn

carrier without yarn tensioner

For the measurement of yarn packages from a package

- Single package carrier(semi-automatic version)

Knowledge based system

Subsystem of the Uster Tester 6-C800 basic version:

Base

Tensioner support

| • | | |
|---------------|-------------------------------------|--|
| Test unit (1) | Sensor CC | Capacitive measurement of mass variations in in filament yarns Measurement range: approx. 10 dtex to 2,500 dtex (3 to 10 dtex upon request; upon approx. 6,000 dtex can be measured depending on the structure and yarn count) |
| | Sensor Temperature & Humidity | Integrated sensor for measurement of temperature and humidity in the environment of the test unit Temperature: ±0.3 at a temperature of 20 °C Humidity: ±3% rH at a temperature of 20 °C |
| | Tensioner | Material tensioner system for filament yarn |
| | Conveyor | Material conveying system for filament yarnTesting speed from 20 up to 800 m/min |
| | Twister | Material twisting system for multi-filament yarn |
| | | |

| Changer/ Yarn feeder (1a) | Automatic version only | Automatic selection of the yarn from the package changer and insertion into the measuring slot Setup of 24 feeder lines, run automatically even when a within fail Later continuation of the incomplete test |
|------------------------------|-------------------------|--|
| Control unit (4) | Computer software | Uster Tester 6 intuitive touch application software Windows operating system System pre-configured and locked down Simple full system update process |
| | Computer hardware | Industrial computer with Intel processor 3 internal hard drives for data security and system redundancy 500 GB test data storage |
| | Computer accessories | Large easy to read touch screen monitor |

Options

| Sensor OM, intermingling measuring unit (7) | Application range | Measurement of interminglings per meter Results interminglings per meter and distance between interminglings approx. 50 dtex to 2,000 dtex |
|---|-------------------|--|
| | | (possible limitation according to the fiber type) |

Application Software for Uster Tester 6-C800

| Reports | Type of report | Standard test report of the measurement series Pre-defined table reports and graphical reports for different application Long-term reports Customized reports |
|--------------------------------|-------------------------------------|--|
| | Display and printout of the reports | Live view report during the measurement Analyze tool with all measured data and graphical output Smart view report for exceptions and outliers Automatic printout after the measurement |
| | Limit values | Setting of customized limits according to standard deviation and absolute values Automatic verification of the measured values Measured values which exceed the limit will be marked with red color in the reports |
| Numerical results Sensor CS | Unevenness U | Measurement of mass unevenness by the help of the irregularity |
| Sensor CS | Coefficient of variation CVm | Measurement of mass unevenness by the help of the coefficient of variation |
| | Coefficient of variation CVm (L) | Measurement of mass unevenness for cut length of 1, 3, 10, 50 and 100 m |
| | Maximum mass deviation | m (min) = maximum mass reduction m (max) = maximum mass increase Possible cut length of 1, 3, 10, 50 and 100 m |
| | Relative count | Percentage count variation of the test material between single tests in a sample, with reference selectable |

| Numerical results Sensor OM | Interminglings/m | Measurement of the interminglings per meter |
|---|-------------------------------|--|
| | Interminglings/ m min | Measurement of the minimum interminglings per meter |
| | Interminglings/ m max | Measurement of the maximum interminglings per meter |
| | Intermingling distance | Measurement of the interminglings distance between interminglings |
| | Intermingling distance/min | Measurement of the minimum distance between interminglings |
| | Intermingling distance/max | Measurement of the maximum distance between interminglings |
| Statistics | Statistical values | Overall result protocol with statistical data of the test results - Mean value - Standard deviation s - Coefficient of variation CV - 95% confidence interval - Min. value - Max. value |
| Graphic output of results: Sensors CS | Diagram | Selectable ranges for x-axis and y-axis Cut length: normal, 1, 3, 10, 50, 100 m Zoom function in the single diagram Possibility of representing single diagram, multiple diagram and serial diagram |
| | Spectrogram | 220 channels Possibility of representing single spectrogram and multiple spectrogram |
| | Length variance curve LVC | Representing the cut length from 2 cm to 600 m depending on the test length Possibility of representing single LVC and multiple LVC |
| | Histogram | Representing of the parameter variations in percentage Possibility of representing single histogram and multiple histogram |

| Graphic output of results: Interminglings | Histogram | Representing the distribution of interminglings and distance of interminglings Possibility of representing single histogram and multiple histogram |
|---|-----------------------------|---|
| | Sequence diagram | Representing the sequence of interminglings and distance of interminglings Possibility of representing single sequence diagram and multiple sequence diagram |
| Data protection | Back-up | Automatic data backup to dedicated internal hard drive every 15 minutes Data export to external USB or other network devices supported |
| Input data, output of results, languages, units | Dialog and report languages | English, German, French, Italian, Spanish, Portuguese, Turkish, Russian, Chinese or Japanese can be selected (other languages on request) |
| | Possible units | Count: mtex, tex, dtex, denSpeed: m/min or yd/min |
| System security protection | Protection function | System protected from viruses, network and other security threats Remote support capabilities built-in Diagnostic tools with extensive event logging Automated system recovery |

Installation conditions

| General ambient conditions | Room climate | The ambient conditions must be maintained in order to avoid any influences on the test material according to ISO 139 (2005). Humidity: 65±4% Temperature: 20±2 °C standard atmospheres |
|------------------------------------|---------------------------|--|
| Installation | Electronical connections | Single phase with protective conductor |
| | Mains voltage range | 100 – 240 VAC |
| | Mains frequency | 50/60 Hz |
| | Power consumption | Maximum 1,000 VA |
| | Compressed air connection | Air quality: according to ISO 8573.1, class 3 Connection: Min. pressure at inlet of air filter regulator: 6 bar Max. pressure at inlet of air filter regulator: 10 bar Requirement compressed air: Standard C800 Automatic: 12 m³/h C800 Semiautomatic: 9 m³/h Min. internal diameter of the connection: 8 mm Max. length of the connection: 5 m Max. temperature difference between compressed and laboratory air: 10 °C |
| Gross weight of the basic function | Semi-automatic version | Test unit: 60 kgFurniture: 118 kg |

- Complete system: 208 kg

- Complete system: 225 kg

Test unit: 78 kgFurniture: 118 kg

Automatic version

Uninterrupted power supply (UPS)

UPS must be provided by the customer

UPS Model Tower

UPS Bypass Type ON-Line

Electrical Input Nominal Voltage 120 VAC, 220 – 240 VAC

Voltage range 90 – 138 VAC **120 VAC**

Voltage range 160 – 276 VAC **230 VAC**

Frequency 50/60 Hz

Output Nominal Output 120 VAC, 230 VAC

Voltage

Power Capacity 1,000 VA (1 kVA)/900 W

Voltage regulation +/-3%

Enviroment Safety markings UL, CUL, VCCI 120/208 V

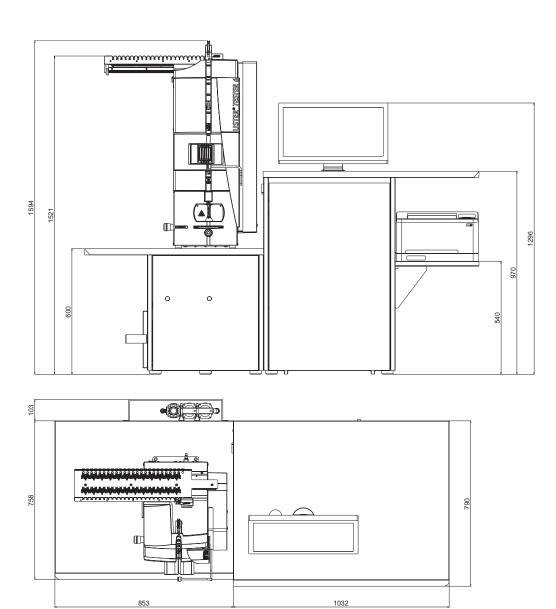
Safety markings CE, GS

Ambient operating Laboratory condition are acceptable **temp.**

Relative humidity Laboratory condition are acceptable

Note: It is not permitted to connect a Laser Printer.

Space required for the installation of Uster Tester 6-C800/A - At a vibration free location



Uster Technologies has made all possible efforts to ensure that all information is accurate at the time of publication. Hereby it is declared that alterations to the product may be possible at any time. In these cases the information contained in this technical datasheet is subject to change without notice.

April 2022



Uster Technologies AG

Sonnenbergstrasse 10 8610 Uster Switzerland T. +41 43 366 36 36 F. +41 43 366 36 37 sales@uster.com www.uster.com